

International Journal of Advances in Engineering and Management (IJAEM) Volume 4, Issue 11 Nov. 2022, pp: 1179-1190 www.ijaem.net ISSN: 2395-5252

# **Gurujal Water Conservation Project**

### Aditya Kapur

The Shri ram school, Aravali.

Date of Submission: 25-11-2022

Date of Acceptance: 06-12-2022

- 1. Objectives of this Project
- 2. Source of water for Haryana
- 3. Water Scarcity in Gurgaon and How Serious Is the Problem
- 4. Household Water Audit & Findings. Does my household contribute to the water shortage problem?
- 5. A Water Survey among residents of our building. Net Findings
- 6. Understanding Water Consumption for my residential complex and Water Bills
- 7. Water Flow Schematic for my residential complex
- 8. Waste Water Management for my residential complex
- 9. My Recommendations to reduce water usage and encourage recycling within each apartment
- 10. Macro Recommendations to maximize building water efficiency

- 11. Potential socio behavioural and economic challenges in the process of implementing the recommendations
- 12. Early results- June 2020- June 2021

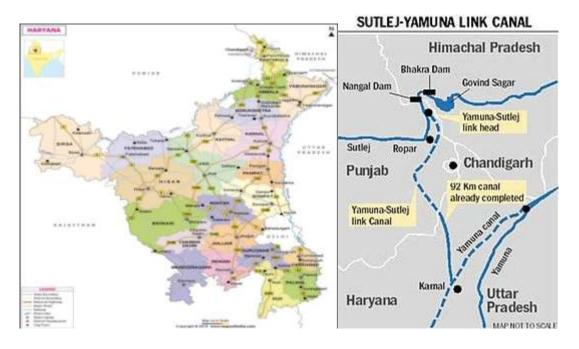
#### **<u>1.</u>** The Objectives of the project are as follows:

- To create awareness amongst school children about water scarcity and how serious a problem it is in Gurgaon
- 2) Various methods for households to reduce, recycle and conserve water
- Scalable recommendations to maximize water efficiency in residential buildings and implement the learnings in other buildings

#### 2. Source of water for Haryana

Source of Water for Haryana: Western Yamuna Canal

Proposed: Sutlej-Yamuna Link Canal




#### 3. Water Scarcity in Gurgaon and How Serious Is the Problem



## THE ECONOMIC TIMES News

English Edition | 31 August, 2021, 05:03 PM IST | E-Paper

# Gurgaon on its deathbed: Haphazard model of development causes severe water crisis



Source: https://economictimes.indiatimes.com/news/economy/infrastructure/gurgaon-on-its-deathbed-haphazard-model-of-development-causes-severe-water-crisis/articleshow/29728053.cms

### **GURUGRAM NEWS**

## Covid crisis may push city into water crisis this summer: Irrigation dept

By Prayag Arora-Desal, Gurugram PUBLISHED ON APR 13, 2020 11:03 PM IST



Source: https://www.hindustantimes.com/gurugram/covid-crisis-may-push-city-into-water-crisis-this-summer-irrigation-dept/story-TAGX3pSTKccPAsdJimJvlN.html



# Gurugram: Water scarcity hits Palam Vihar colony, private tanker operators make a gold

Delhi



Mirror Now Digital Updated Apr 16, 2021 | 22:27 IST



The residents of the Palam Vihar Colony in Gurugram also alleged that builders in the area are using potable water for construction purposes.

#### Source:

https://www.timesnownews.com/delhi/article/gurug ram-water-scarcity-hits-palam-vihar-colonyprivate-tanker-operators-make-a-

gold/746103#:~:text=Gurugram%3A%20Palam%2 0Vihar%20area%20in,by%20a%20severe%20wate r%20crisis.&text=for%20several%20weeks.-,The%20residents%20of%20many%20blocks%20c laimed%20they%20are%20getting%20the,of%20n

egligence%20towards%20their%20problems

#### 4. Household Water Audit & Findings. Does my household contribute to the water shortage problem?

How much water does Haryana Government allocate per person per day?

With rapid urbanization and increasing population, demand for water has increased many fold in India in last two decades. It is projected that by 2022 India will become the most populous country in the world. As of 2011 Census of India, there are 46 metropolitan cities, having a population of over 1 million and above; and 8 mega-cities viz. Mumbai, Delhi, Bangalore, Hyderabad, Ahmedabad, Chennai, Kolkata, & Surat, having a population more than 4 million. Renewable water availability below 2,000 cum/person/year is taken as an indicator of water scarcity and India is already in the danger zone. While agriculture amounts to approx. 55% of gross water usage, the domestic water usage is approx. 34%. Residential and Business Buildings account for more than 80% of the domestic water use on annual basis. Ministry of Environment and Forests, Govt. of India mandated Environment Impact Assessment as pre-requisite for sanctioning of large construction projects by all states in 2005 and water conservation norms with special emphasis on use of treated wastewater for non-potable applications became mandatory. However, there is still lack of clarity on water consumption norms with various codes and reference manuals being practiced e.g IS codes, CPHEEO manuals and local state byelaws. The domestic water consumption for a community exceeding 1,00,000 population with flush toilets is projected as 150-200 Litres per capita per day (LPCD). For a business building the water consumption has been fixed at 45 LPCD. All government buildings now need to be at least GRIHA 3 star rated projects. With emphasis on water conservation in building usage and ban on use of fresh water for construction, flushing, irrigation and industrial cooling, it is time to relook in the water consumption norms also. Indian metro utilities water losses in transmission is approximately 40% plus while the same in progressive Asian states like Singapore and Japan is less than 5%. It needs to be understood that one of the major problems in India is not physical scarcity of water rather continuing poor water management. Requirement of the day is to rationalize the water consumption norms, smart metering, smart water distribution, regulations on water pricing, reuse and maintenance. It is important to develop a framework towards optimizing the water consumption norms to realistic consumption which shall have positive impact on management of water utilities in Indian Metro Cities.

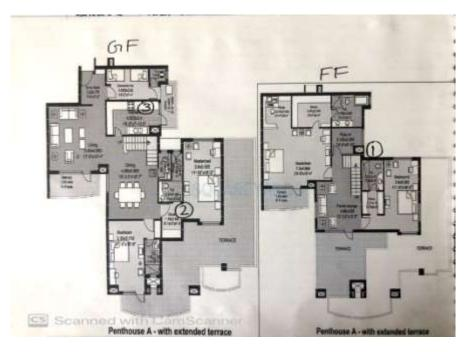
Source: Water Consumption Norms and Utilities Management

#### My Household

We are a household of 4 adults and 2 children and live in an apartment in Uniworld City, Sector 30, Gurgaon. I conducted a water audit for our household.

Water Consumption in different taps and showers within our house:





Note: All units mentioned are in Litres (L). Taps/ Shower Head names and dimensions: Taps- Kohler beam Pillar Tap. Dimensions- 9.6 x 6.3 x 6.1 cm

Shower Heads- Jaguar- 6.6 inch

Tap in toilet 1- 2.60 L per minute Tap in toilet 2- 6.75 L per minute Tap in kitchen 3- 8.50 L per minute RO in kitchen 3- 2.75 L per minute

Shower in toilet 1- 12 L per minute Shower in toilet 2- 9 L per minute Observations:

- 1) Large variance in water output across different taps and showers in the house
- 2) All flushes in our house are dual system. However, we were not educated on how to use the dual system to save water
- 3) We use freshwater in our flushes
- 4) RO generates waste water, that can be collected and reused
- 5) We use freshwater to wash our clothes, floors and water our plants
- 6) Aerators can be used in our home taps to reduce water flow
- 7) No water meters installed to measure home consumption
- 8) No separate water bill. It is part of maintenance bill.

5. A Water Survey among residents of our building. Net Findings

Understanding Water Consumption in UWC Survey:

I had sent an online form (attached in Appendix A) to 31 out of 576 apartments in the building and the goal was the following-Survey Methodology:

Survey Methodology:

- a) 30 apartments out of approximately 576 apartments i.e. 5%
- b) Average household of 4-5 people
- c) Since it's the same building the socioeconomic level of people is similar
- d) I will also send it to the Estate office and RWA governing body to understand their mindset

Survey Objective:

- **1.** To understand if the residents are aware of a water problem in Gurgaon and its severity?
- **2.** To understand a household's water consumption pattern?
- **3.** Is the household consumption controlled/water sensitive or uncontrolled/no regard for water consumption?
- 4. Household's water recycling initiatives, if any.
- 5. Do they want to play an active part in the solution towards conserving water?

#### Summary of the survey conducted in UWC-

In total 31 residents filled the 'Understanding Water Consumption' survey.

The Conclusion-

- 1) On an average, there are 4 people living in each house
- 22/31 residents think there is a water crisis in Gurgaon



- Majority of the people feel there will be zero 24/7 water supply in another 5 years
- 4) Most of the residents typically have a shower for 1-5 minutes
- 5) While soaping themselves, the residents turn off the tap
- 6) Every resident turns off the tap while brushing their teeth
- 7) 28/31 houses have dual system flushes whereas the other 3 houses have single flush system
- 8) Each resident is aware of pressing the right button after use
- 9) 20/31 houses reuse water
- 10) These residents reuse water by using the waste RO water for mopping the floors, washing

fruits and vegetables, utensils and mopping the floor.

- 11) Half of the residents are not aware of the fact we use freshwater for washing cars
- 12) Most of the people know that we use recycled water for watering the plants in the building
- 13) Majority of the residents feel we should have water meters installed per house to measure their water consumption
- 14) Each resident thinks we should limit the use of Ground water and save water in the building
- 15) Almost every resident would like to play a proactive role in conserving water at home and in the building

			n July 2018 to 3			
Sr. Number	Month	Borewell Total per month in KL	Huda Total per month in KL	Remarks	Total consumptio n of water per month	Total consumptio n of water per day in KL
1.	Jun-2018	21,171	8,489	40% Huda without new pipe	29,660	989
2.	Jul-2018	17,802	5,917	32%Huda	23,719	791
3.	Aug-2018	17,285	8,906	55%Huda	26,191	873
4.	Sep-2018	6682	12,728	50%Huda	19,410	647
5.	Oct-2018	4,252	12,309	70% Huda	16,561	552
6.	Nov-2018	2,147	10,470	82%Huda	12,617	421
7.	Dec-2018	1,736	10,541	85%Huda	12,277	409
8.	Jan-2019	2,330	8,436	81%Huda	10,766	359
9.	Feb-2019	5,716	12,360	68%Huda	18,076	603
10.	Mar-2019	4,795	11,114	72%Huda	15,909	530
11.	Apr-2019	2,475	12,828	81%Huda	15,303	510
12.	May-2019	4,011	11,932	73%Huda	15,943	531
13.	Jun-2019	2,142	11,221	81%Huda	13,363	445
14.	Jul-2019	5,245	10,370	73%Huda	15,615	520
15.	Aug-2019	7,698	12,286	64%Huda	19,984	666
16.	Sep-2019	6,221	12,327	71%Huda	18,548	618
17.	Oct-2019	7,132	11,688	62%Huda	18,820	627
18.	Nov-2019	3,520	13,613	79%Huda	17,133	571
19.	Dec-2019	5,955	10,595	64%Huda	16,550	552
20.	Jan-2020	10,305	6,373	38%Huda	16,678	556
21.	Feb-2020	17,294	8,245	42%Huda	25,539	851
22.	Mar-2020	3,022	9,757	76%Huda	12,779	426
23.	Apr-2020	1,166	9,938	99%Huda	11,104	370
24.	May-2020	2,362	9,313	80%Huda	11,675	389

## 6. Understanding Water Consumption for my residential complex and Water Bills Water Consumption in the building from July 2018 to June 2020:

DOI: 10.35629/5252-041111791190 |Impact Factorvalue 6.18| ISO 9001: 2008 Certified Journal Page 1183



Volume 4, Issue 11 Nov. 2022, pp: 1179-1190 www.ijaem.net ISSN: 2395-5252

25.	June-2020	1,040	11,216	92%Huda	12,256	409
-----	-----------	-------	--------	---------	--------	-----

Source: Estate Manager, Uniworld City

#### **Observations/ Data Analysis for building:**

- 1) No consistent usage. Large variance in certain months
- 2) There should be no usage of Borewell water
- Average government recommendation= 150-200 LPCD (Litre per Capita per Day)

Total number of apartments= 576

Average number of residents per apartment= 4 Total residents at 100% occupancy= 576 x 4= 2304

Theoretical water consumption per resident per day= 175

Theoretical water consumption of all flats= 2304 x175=40,3200=

#### 402KL per day per apartment with 4 people

- Assuming all common areas and lawn water consumption comes from the 300KL per day STP. Hence, recycled water is used for this
- 5) Out of 25months data, only 3 months meet target consumption and 22 months are over

#### **Common Area Water Usage Observations:**

- 6) Cars are washed with freshwater even though waste water piping infrastructure exists
- 7) What should STP be as per norms. Our building has a 300 KL STP and 3 buildings have no STP
- 8) We have 4 rainwater harvesting pits. No management over site

No. Review 201 parates to ten self-general come								
				Barrowice No.	i	120200-70	PL	
				B. Commence There	Wages.	Debug		
				Matter No.		-		
				Frank State			THE	V
				To Date			wate and she	-
				Representation Street				
				Modify Da				
				Shar Date		2012/20120		
				STP Cartill		IA		
				PLATE COMP				
		Your Invo	ice for Consi	umer Numbe	r 1809030	9		
-Contrast Classes			Sin Sin		Accessed	-	Inclusion 2 APART 2	Nur Date
and the second second	Concerning and the second		minute Outwanding Bill Adjusted Amount				After Due Due	
	Constant of Constant					-		
	rent Cha	rges in det			Amount B. 6		After the	
Current States	rent Cha	rges in det	all Fundation (1994)					
Comparison Doll Jones Actual Martin Product Martin Cutr Cutr	rent Cha	rigers in stor Figers in stor Interest Constants Unalities	all a late free charges					
Chargen INB 10021	rent Cha Title Come Comments	e hor to erad	all Fundation (1994)					
Comparison Doll Jones Actual Martin Product Martin Cutr Cutr	rent Cha	a data ta aread Figura da clut Mandira Manifer Marriad Tana De marri	the last free charges					
Chargen Doll 10021	Part Charter de Frend Charter de Frend Charter de Frend Charter de Gaussierre de Marter de	e hor to erad	All a finite the charges and a finite transmission of the second					
Charger INIE 19621 A.Core SUITE Prove code control Con	* Tent Cha	Pagers die Cher Pagers die Cher Missiers Mi	100 200 200 200 200 200 200 200 200 200			-		
Comparing the control of the control	* recit Chan recit Chan Chart Count Research Marine R Marine R Marine R Marine R Marine R Marine R Marine R	Papers des start Papers des start Papers des start Resolution Vision Promotion Manie 1014 Chief paper Chief and Chief Chief an	100 2000 Ten offerground 2012 Testat (2000) 2022 200 201 201 201 201 201 20					
Charger INIE 19621 A.C. R. SUTTE Prover states restore Cutor	* recurs tor form offe	a dense te avende signes te te termine termine Charges Handler	No. 6         No. 6 <td< td=""><td></td><td></td><td></td><td></td><td></td></td<>					
Comparing the control of the control	* Territoria di Constanti di Co	er loner to anomal Figure die Chur General Alexanses Handler Handler Hang Die sond Sonog Diese Demonsterent Chur gener Demonsterent Chur gener Demonsterent Chur gener Handler Han	No. 6 No. 2010 The charges add Proteid (2010) 12222447 500 437100 422100 422100 422100 422100 4220 6 0 0 0 0 0 0 0 0 0 0 0 0 0					
Comparing and a second	* Terret China Free China Free China Free China Free China Free China Free	a dense te avende signes te te termine termine Charges Handler	100 2000 Teb obsequences 2018 Partial (2010) 2020049 2000 201 0 0 0 0 0 0 0 0 0 0 0 0 0		R #	Hintur:	ENIR 3	
Comparing Data (1992)	* Territ Chairs and Territ Chairs Control Cont	A State to second Pages 144 Clart Pages 144 Clart Page 144 Clart P	448.4 449.5 449.5 232.004.9 232.004.9 242.000 242.000 242.000 242.000 242.000 242.000 244.0000 244.0000 244.0000 244.0000 244.0000 244.0000 244.0000 244.0000 244.0000 244.0000 244.0000 244.0000 244.0000 244.0000 244.0000 244.00000 244.00000 244.00000 244.000000 244.00000000000000000000000000000000000			Charge	ENIR 3	Des Da
Compare Data 1962) A.C. R. NATTE: Prove control control Control	* Trend Chan Fred Chan Fred Changes in Fred Changes in Chan	e donn to second riggers die cher statue (cherges theaters uitees Pourtier Statue Pourtier Statue Pourtier Statue Pourtier Chergeory (%) die Mes genr Greet for Worn for Scott and the Worn for Scott and the Worn for Scott and the Scott and sector (%)	100 2000 Teb obsequences 2018 Partial (2010) 2020049 2000 201 0 0 0 0 0 0 0 0 0 0 0 0 0	Nameth Descentioner 2017	Ik #	Charge at227	Payment ATET	0031
Company Dist 1962)	* retif Chan Control Chan Control Chan Control Chan Control Chan Monor Bu Monor	A State to second Pages 144 Clart Pages 144 Clart Page 144 Clart P	448.4 449.5 449.5 232.004.9 232.004.9 242.000 242.000 242.000 242.000 242.000 242.000 244.0000 244.0000 244.0000 244.0000 244.0000 244.0000 244.0000 244.0000 244.0000 244.0000 244.0000 244.0000 244.0000 244.0000 244.0000 244.00000 244.00000 244.00000 244.000000 244.00000000000000000000000000000000000	And	Ik a	Charge	Payment	Des Da

#### Water Bill for December- 2019



#### Water Bill for May- 2020



# WATER & SEWERAGE BILL

M.S.Unitrob Real Estate Division Ltd. Address Sector 311 0071240019 unit en cligmait com

Consumer Number.	18090309
Involce No.	13620209624
Connection Type.	Other
Meter No.	null
Frum Date	2029-05-01790:00:00
To Date	2020-05-31 T00:00:00
Invoice Date	13-06-2020
Modify Date	
Due Date	30/06/2020
STP Certificate	NA

#### Your Invoice for Consumer Number 18090309

Current Charges. INR 39430	•	Periveos Outstanding Bill INB	-	Adjusted Amount INR 8	-	Hefore Due Date INR 39430
After Due Date Carrent Charges ENR 43373	+	Perivous Outstanding Bill INR 8		Adjusted Amount INR 8	-	After Dee Date INR 43373

#### PLEASE NOTE:

1. Pinnes make payments before dan data to arread the late for charge

Current Charges in detail						
Column	Particulars	Tetal (INR)				
A	Old Connection Number	12228457				
B	Connection Sare (in mm)	100				
C	Meter Randing Old	464954				
D	Motor Reading New	468471				
	Water Consumed	3477				
F	Sewecage Charges(%)	20				
6	Rant in Ra	0				
H	Water per Unit	V.45				
1	Charges in Rs Water	32456				
1	Charges in Ry Sewarage	6572				
к	HSVF Armar before 1- Out-2018	0				
1.	Adjusted Amount	0				
54	Amount to Pay by Due Date	39430				



Your History							
Month	Consumption	Charge	Payment	Duc Date			
May2020	14606 Unit	205062	165632	01/06/2020			
March2020	3477 Unit	39430	0	30/04/2020			
February 2020	5805 Unit	65828	65828	28/02/2020			

#### Instructions.

1. Consumer will make payment thru OMDA website only, Chaque / DD/ Cash will not be accepted in GMDA office

- 2. The payment of this bill should be made within due date, even in zave of any dispute. The encess payment, if any, will be adjusted in
- 3. In case of defactive meter, average of last 3 months will be charged and meter should be replaced within next 20 days. The water connection will be DISCONNECTED if defective meter not replaced in 29 days
- 4. For tariff related information or details of hill ( present / corrent), kindly visit GMDA website
- 3. If the water full payment is not made by the Due Disc as mentioned in water bill, the may be trusted as Legal Notice 6. No separate names will be assend for Non payment of ball and water connection will be disconnected without any ne

CS Scanned with CamScanner

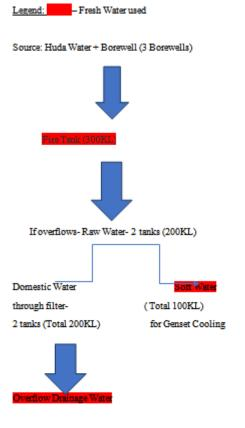


#### **Observations:**

- 1) Individual homes do not have water meters
- 2) The Bill is for the whole building
- 3) Significant amount of water is taken out from
- the Borewells for which no bill is generated

## 7. Water Flow Schematic for my residential complex

Underground Uniworld City, Water Flow Schematic:



Source: Jr. Estate Manager- Jay Kumar

Sr. Plumber-Siddharth

#### **Details:**

- 1) Borewell- 3 Borewells:
- i) Groundwater 160 feet or 49 metres
- ii) Added a new 20-foot pipe last year
- iii) Water reducing year over year

2) Building Tank Planning:

Sr Number	Tower	Type of Tank	Total consumption
1.	A1	Fire Tank	60KL-40KL
2.	A1	Domestic Tank	50KL-60KL
3.	A2	Fire Tank	60KL-40KL
4.	A2	Domestic Tank	50KL-60KL
5.	A3	Fire Tank	40KL-60KL
6.	A3	Domestic Tank	50KL-60KL
7.	B1	Fire Tank	60KL-40KL
8.	B1	Domestic Tank	50KL-60KL
9.	B2	Fire Tank	40KL-60KL
10.	B2	Domestic Tank	50KL-60KL
11.	B3	Fire Tank	40KL-60KL
12.	B3	Domestic Tank	50KL-60KL



International Journal of Advances in Engineering and Management (IJAEM)

Volume 4, Issue 11 Nov. 2022, pp: 1179-1190 www.ijaem.net ISSN: 2395-5252

13.	C1	Fire Tank	50KL-60KL
14.	C1	Domestic Tank	60KL-50KL
15.	C2	Fire Tank	60KL-60KL
16.	C2	Domestic Tank	60KL-50KL
17.	E1	Fire Tank	50KL-50KL
18.	E2	Domestic Tank	40KL-40KL
19.	F1	Fire Tank	40KL-40KL
20.	F1	Domestic Tank	50KL-50KL
21.	F2	Fire Tank	50KL-50KL
22.	F2	Domestic Tank	40KL-40KL

i) The Water Tanks are cleaned once a year in the month of February

C) Flat Water Inlet:

- i) 4 Water inlets are installed in each flat through the shafts
- ii) Install 4 Kranti Water meters to measure water consumption
- iii) PRV installed in each flat

D) Rainwater Harvesting Pits:

- i) There are currently 4 Rainwater Harvesting Pits in the building
- ii) The depth of the pits are 130 feet (40 metres)
- iii) They are cleaned 2 weeks prior to the monsoon season



#### **Types of Recycled Water:**

1) Grey water- It is all the wastewater generated in households or office buildings from streams without fecal contamination

Examples of Grey Water in the house-

- i) Sources of grey water include sinks, showers, baths, washing machines or dishwashers.
- Q1) Is Grey Water captured in the building?

A1) The Grey Water in our building is first treated by the STP then it is recycled by watering the plants. We can also recycle this water by washing cars and changing the bathroom water. We can also wash our clothes and mop the floor with the help of this water. 2) Black Water- Blackwater is the mixture of urine, feces and flush water.

Examples of Black Water in the house-

i) Blackwater contains water from the toilet Q1) Is Black Water captured in the building?A1) The Black Water directly goes to the STP and after being treated, it is used for watering plants.

Dark Zones- Are areas demarcated by the government where the over-exploitation of groundwater is acute, and where the withdrawal and usage of water exceeds its recharge.



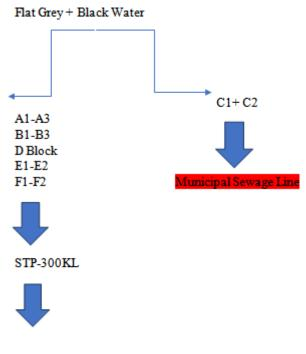
What Zone does Haryana come into-Haryana is staring at a severe water crisis with the groundwater depleting at a rapid rate and completely drying up in some areas, leading to the alarming emergence of 12 'dark zones. A zone is termed to be 'over-exploited' if the pumping out of the underground water exceeds 100 per cent. The underground water level has plunged by 20-60 metres in 19 of the 22 districts

What Zone does Gurgaon come into- The district's hydrology department says the groundwater level has reached a "dark zone", which, according to officials, is 20 metres below

#### 8. Waste Water Management Scheme:

the surface in north India. The groundwater table has sunk to about 45 to 50 metres in parts of DLF City, Sohna Road and Sector 56 due to a high concentration of residential complexes. The situation could get worse as dozens of upscale condominiums are coming up

Role of the Haryana Government in the crisis- The Haryana government has launched a pilot project encouraging farmers to go for pigeon peas (arhar) or maize cultivation, crops which require relatively lesser amounts of water. The state government has announced a subsidy for those who opt for crops other than paddy



Garden



- There is 1 Fire Tank located in the basement of the building. Its capacity is 300KL





There are 2 Raw Water Tanks located in the basement of the building. The total capacity is 200KL



- There are 2 Domestic Water Tanks located in the basement of the building. The total capacity is 200KL
- 9. My Recommendations to reduce water usage and encourage recycling within each apartment:
- 1) Student Involvement Plan-

• Create awareness in apartments by making a group of children/teenagers the brand ambassadors of the building who would not only conduct meetings, informing the residents about the seriousness of water scarcity but also act as role models and thus, inspire others to conserve water.

In apartments:

- Reduce water- by installing aerators in every tap of the house and having bucket water baths instead of long showers. Installing water-saving shower heads or flow restrictors to minimise the wastage of water would also help.
- Recycle- by collecting the waste RO water in a bucket and watering our plants, washing our utensils or even giving our pets a bath.
- Turning the water taps off during brushing etc.
- 2) Outside the apartments-
- Educating the staff members about water scarcity

- Collecting the waste water via the STP and clean the cars and water the garden
- Installing water meters in every tower to track the water consumption in a month
- 10. Macro Recommendations to maximize building water efficiency:
- Educating the staff members about water scarcity
- Collecting the waste water via the STP and use it to water the garden
- Attach a new colour coded pipe, connected to the STP, for washing cars
- Connecting Tower C1 and C2's water pipe directly to the STP and not sewage
- Installing water meters in every tower to track the water consumption in a month
- Have a 0 Borewell plan, to minimise the water taken out from the Borewell's and instead supply water from Huda tankers

#### Our achievements:

1) Majority of the residents are aware of the water problem in Gurgaon and have understood its severity



- 2) Based on the questions, we concluded that majority of the residents have a bath for 1-5 minutes and they are water sensitive as they switch the taps of while soaping themselves/ brushing. They frequently reuse their RO waste water by washing utensils and other household materials.
- 3) Every resident would like to play a proactive role by reduce the water consumption in their houses and also the building.

#### 11. Early Results:

From June 2020 to June 2021, 8 out of 13 months(July-2020,Sep-2020,Oct-2020,Nov-2020,Dec-2020,Jan-2021,May-2021,Jun-2021) have followed the Haryana Government's allocation of water per day as the building has consumed either 402 KL per day or below after following the various methods and practises recommended in this document.

Sr. Number	Month	Borewell Total per month in KL	Huda Total per month in KL	Remarks	Total consumptio n of water per month	Total consumptio n of water per day in KL
1	June-2020	1,040	11,216	92%Huda	12,256	409
2	Jul-2020	2041	6815	70%Huda	8,856	286
3	Aug-2020	25	13572	100%Huda	13,597	439
4	Sep-2020	0	6595	100%Huda	65,95	200
5	Oct-2020	330	9649	97% Huda	9,979	322
6	Nov-2020	0	10886	100%Huda	10,886	330
7	Dec-2020	3144	4225	26% Huda	7,369	238
8	Jan-2021	2218	7645	71% Huda	9,863	318
9	Feb-2021	2795	9776	71% Huda	12,571	449
10	Mar-2021	1163	13532	91% Huda	14,695	474
11	Apr-2021	1420	13532	90% Huda	14,952	453
12	May-2021	1560	8959	83% Huda	10,519	339
13	Jun-2021	1580	3033	48% Huda	4,613	140

#### **Trends:**

We notice that in months (June-2020, Aug-2020, Nov-2020, Feb-20201, March-2021, April-2021), not only do we source more water from Huda Tankers but also take out a significant amount of water out from the Borewells.

Water is reducing in the summer months, as the Huda line was damaged and hence, all the water was sourced from the Borewell. In Sep-2020 and Nov-2020, the Borewell consumption was 0 as the Huda Tankers were completely functional. Generally, the GMD gives a 2 day notice to the building that water sourced from Huda will be minimised and hence, the building is required to source their water from the Borewells.

Having a 0 Borewell plan would be the key solution to having consistent numbers and water flow. Fixing the Huda line would definitely be beneficial to the society and would also prevent consuming water from the Borewells.

Source: Estate Manager, Uniworld City